

# TP SERIES Turret Punch



# RP SERIES Punch Press



- Strong
- Precise
- Efficient
- Fast
- High Repeatability





# **DURMA** The Winning Force



As a total supplier for sheet metal manufacturing with almost 60 years of experience, Durma understands and recognizes the challenges, requirements and expectations of the industry. We strive to satisfy the ever higher demands of our customers by continuously improving our products and processes while researching and implementing the latest technologies.

In our three production plants with a total of 150.000 m<sup>2</sup>, we dedicate 1,000 employees to delivering high quality manufacturing solutions at the best performance-to-price ratio in the market.

From the innovations developed at our Research & Development Center to the technical support given by our worldwide distributors, we all have one common mission: to be your preferred partner.

Present Durmazlar machines with **DURMA** name to the world.



High technology, modern production lines



Top quality components



High quality machines designed in R&D Centre



# TP SERIES Turret Punch

- Small, medium and large format sheet processing
- Punching,forming,tapping, and wheel technology capabilities
- Stress relieved O frame
- Flexible turret configurations to elimimate tool setups
- Auto lubrication of moving parts
- Rigid guides
- One of the best controller with functionality & flexibility
- Powerful control with user friendly CAD-CAM Software
- Programmable sheet clamping system decreases set-up times and scrap ratio
- Automation can be easily integrated for efficient and lean operations while also
- Increasing operator safety and as well as decreasing opertor fatique.



### **Precise and High Speed Turret**

The punching head stroke rates of 1200 strokes per minute during punching and 3200 per minute during marking. Also can be forming at punching speed. The machine control adjusts stroke travel speed and position.

With its dynamic design, it is possible to obtain speeds of 116 m/min in X axis

80 m/min in Y axis

140 m/min simultaneously

High acceleration (1g) is possible across the whole working range without any restriction.



- Highly dynamic punch drive with closed loop control
- New valve technology DECV: Direct Electronic Copy Valve
- Based on proven Voith H + L copy valve
- Rugged against mechanical stress
- Simple oil filtration is sufficient
- Directly operated, no hydraulic control circuit
- Very fast step response
- Very accurate proportional response
- Predefined machine cycles with programmable stroke parameters
- Process safety by feedback monitoring
- Improved diagnostics by pressure sensors
- Optimized power consumption with load-controlled active "two-pressure-system





### High Quality Forming

Simplifies setup of progressive forms, flanges, and embossments.

With roller technology are possible not only on straight geometries but also on curved and round areas. This method is of particular interest for sectors such as air conditioning technology.

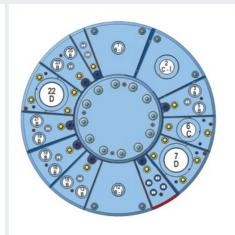
(Wheel tools, tapping tools) High speed marking

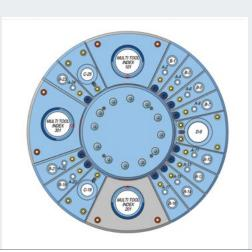






#### Turret





Station	Sizes	TP6-9	TP63-93-123 TPL63-93 TP-TPL Servo
A - fix	0.8 -12.7 mm	11	11
B - fix	12.8 - 31.7 mm	10	11
C - fix	31.8 - 50.8 mm	1	2
D - fix	50.9 - 88.9 mm	2	1
B - index	12.8 - 31.7 mm	2	-
C- index	31.8- 50.8 mm	1	-
D - index	50.9 - 88.9 mm	-	3

### 3 Auto Index Stations

Provide maximum flexibility by simplifying tooling inventories and reducing tool setup time.

Tools are rotatable in 0.01° increments enabling the processing of complex shaped parts with the minimum number of tools. Tool change takes less than 3 seconds to complete total turret movement and just 0,6 seconds for single tool.

Forming almost at punching speed by closed loop hydraulic by H+L Hydraulic. A variable forming position ensures that forming operations can be carried out with minimal stroke travel. The dies are positioned below the table surface, preventing sheets from being scratched or caught, therefore micro tags can be reduced to minimum for more precision parts.




### Reposition

It is possible to process sheet length over table length without need to reposition.



### **Automatic Clamps**


When punching thinner material, one of the problem is to control the sheet movement at non clamping area. To eliminate this matter 3 clamps or more is available.



#### Workchute

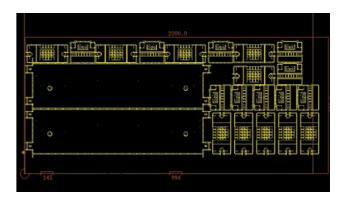
To evacuate parts during punching also with sorting and stacking capacity.

The parts chute, small parts up to 400 x 600 mm can be ejected directly into a parts container. An optional conveyor system. (optional)



### **Cadcam Software**

Programming time minimized by using fast and easy CAD-CAM software (cncKAD) metalix. By choosing the effective position of the tool automatically to use maximum area of the sheet, additional reposition and work strips is eliminated.



### **Motion and Table**

A new design of X and Y axis, direct drive technology is used. This will increase the performance and eliminates any loses from belts, gears or any transmission systems.

Ball table mainly easy movement of the sheet, brush table is generally for sensitive and soft material punching for not to scratch the sheet.

Both is available according to customer demands.



### **Control System**

Siemens Sinumerik 840 DSL control system is applied for punching . Controls and screen are mounted on a mobile control panel. The control system and other hardware are mounted in a separate cabinet. Machining can be started with just a few steps. Network (ethernet) connection is available as well as programming on the control panel. UPS system prevents the control unit from the voltage fluctuations and cuts.

Integrated online help messages answer all questions at the location they arise. The diagnostic concept provides visual depictions of any function faults. Remote diagnostics is a matter of course over Internet for diagnostics for machine controller.



BURMA 9

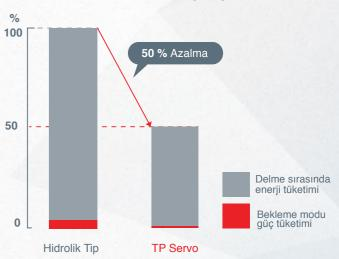
# TP SERVO Turret Punch

Providing energy efficiency, mineral oil does not require, green, Servo control Punch Machines

- TP Servo series utilizes an two servo lineer motor to drive the ram (eliminating the hydraulic power supply and chiller).
- Electrical consumption is less than one-half of comparable hydraulic machines.
- TP Servo offers significantly faster punching speeds than mechanical turrets.
- Space-saving design makes the most of valuable floor space.

The TP Servo series turret punch press is packed with a wide variety of standard features to help produce parts faster, easier and more economically.

### Güç Tüketimi Karşılaştırması





# TP Series Standard & Optional Equipment

### Standard Equipments

Command pedal CAD-CAM software & Activator(Dongle) Control unit, Siemens Sinumerik 840 D SL Windows 7 operating system Remote diagnostic function Programming on the control panel Automatic clamp positioning. Sheet set switches on clamps Network, Ethernet communication. Automatic tool lubrication UPS for control panel Movable scrap box Brush table Oil Cooler **USB** Driver Reposition on X axis Alignment Tools for Index Stations (C+B Station) - (for TP6, TP9) Alignment Tools for Index Stations (D Station) - (for TP63, TPL63, TP93, TPL93, TP123, TP Servo, TPL Servo) Manual nesting Warning lamp Light barriers for CE

### **Optional Equipments**

Additional clamps Table (brush&ball) Tools, Tool holders, reducers CAD-CAM SW Second activator (dongle) SW for Autonesting, Wheel and Tapping tools Sheet deformation alert switch Turret cover for perforated sheets Vacuum slug remover Workchute Automatic lubrication for the machine Air condition for electrical box Loading-Unloading preparation Loading- Unloading system Additional table Special table Transformator UPS for machine (30KvA - 10 min) Additional allignment tool

### **Technical Details**

	1				1		
TP Series	Unit	TP9	TP93	TP123	TPL93	TP 123 Servo	TPL 93 Servo
Maximum tonnage	Ton	20	20	30	30	20	20
Frame type	-	O frame	O frame	O frame	O frame	O frame	O frame
X axis movement	mm	2000+ R	2500+ R	2500+ R	3000+ R	2500+ R	3000+ R
Y axis movement with single tool	mm	1250	1250	1250	1500	1250	1500
Automatic Repositioning range *	mm	10000*	10000*	1000*	1000*	1000*	1000*
Speed of Y axis	m/min	70	75	80	60	80	60
Speed of X axis	m/min	90	100	116	70	116	70
Lateral speed Y + X	m/min	114	125	140	1200	140	92
Max. Hit rate (1 inch pitch, 0,39inch thickness)	1/min	1100	1100	1200	1200	535	535
Max. Hit rate (25 inch pitch, 0,39inch thickness)	1/min	375	375	425	325	325	325
Max. Hit rate : Marking	1/min	2800	2800	3200	3200	820	820
Main cylinder stroke	mm	40	40	40	40	40	40
Maximum punching stroke	mm	25	25	25	25	25	25
waxiiiuiii puliciiiig stioke		6	6			6	6
Max. cutting thickness (Fixed Station)	Mild Steel Stainless Steel	3	3	6	6	3	3
		3	3	3	3		3
Max. cutting thickness (Index Station)	Mild Steel Stainless Steel			3	3	3	
	Stalliess Steel	1,5	1,5	1,5	1,5	1,5	1,5
Positioning accuracy	mm	± 0,1	± 0,1	± 0,1	± 0,1	± 0,1	± 0,1
Repeatable accuracy	mm	± 0,05	± 0,05	± 0,05	± 0,05	± 0,05	± 0,05
Turret rotation speed	rpm	30	22	22	22	22	22
Auto index rotational speed	rpm	150	150	150	150	150	150
Max. weight of sheet	kg	100	120	120	200	120	200
Hard disk	Gbyte	80	80	80	80	80	80
RAM	Gb SDRAM	4	4	4	4	4	4
Network system			Windows 7			Windows 7	Windows 7
	-	Windows 7		Windows 7	Windows 7		
LCD colorscreen Super VGA	-	15"	15"	15"	15"	15"	15"
LCD colorscreen Super VGA USB	-	15" 2	15" 2	15"	15"	15"	15" 2
LCD colorscreen Super VGA	-	15"	15"	15"	15"	15"	15"
LCD colorscreen Super VGA USB	-	15" 2 10/100	15" 2 10/100	15" 2 10/100	15" 2 10/100	15" 2 10/100	15" 2 10/100
LCD colorscreen Super VGA USB	- - -	15" 2 10/100	15" 2 10/100	15" 2 10/100	15" 2 10/100	15" 2 10/100	15" 2 10/100
LCD colorscreen Super VGA USB Ethernet	mm	15" 2 10/100 2310 4200	15" 2 10/100 2310 5360	15" 2 10/100 2310 5360	15" 2 10/100 2310 6300	15" 2 10/100 2135 5260	15" 2 10/100 2310 6160
LCD colorscreen Super VGA USB Ethernet Height (H)	- - -	15" 2 10/100 2310 4200 6200	15" 2 10/100 2310 5360 7360	15" 2 10/100 2310 5360 7360	15" 2 10/100 2310 6300 8300	15" 2 10/100 2135 5260 6260	15" 2 10/100 2310 6160 6260
LCD colorscreen Super VGA USB Ethernet  Height (H) Width (without light barrier) (W)	mm	15" 2 10/100 2310 4200 6200 5600	15" 2 10/100 2310 5360 7360 5750	15" 2 10/100 2310 5360 7360 5750	15" 2 10/100 2310 6300	15" 2 10/100 2135 5260 6260 5260	15" 2 10/100 2310 6160 6260 6210
LCD colorscreen Super VGA  USB  Ethernet  Height (H)  Width (without light barrier) (W)  Width (with light barrier)		15" 2 10/100 2310 4200 6200	15" 2 10/100  2310 5360 7360 5750 6800	15" 2 10/100 2310 5360 7360	15" 2 10/100 2310 6300 8300	15" 2 10/100  2135 5260 6260 5260 6260	15" 2 10/100 2310 6160 6260 6210 7210
LCD colorscreen Super VGA  USB  Ethernet  Height (H)  Width (without light barrier) (W)  Width (with light barrier)  Length (without light barrier) (L)	mm mm mm mm	15" 2 10/100 2310 4200 6200 5600	15" 2 10/100  2310 5360 7360 5750 6800 940	15" 2 10/100 2310 5360 7360 5750	15" 2 10/100 2310 6300 8300 6650	15" 2 10/100  2135 5260 6260 5260 6260 940	15" 2 10/100  2310 6160 6260 6210 7210 940
LCD colorscreen Super VGA  USB  Ethernet  Height (H)  Width (without light barrier) (W)  Width (with light barrier)  Length (without light barrier) (L)  Length (with light barrier)		15" 2 10/100  2310 4200 6200 5600 6600	15" 2 10/100  2310 5360 7360 5750 6800 940 12960	15" 2 10/100  2310 5360 7360 5750 6800	15" 2 10/100  2310 6300 8300 6650 7650	15" 2 10/100  2135 5260 6260 5260 6260	15" 2 10/100 2310 6160 6260 6210 7210
LCD colorscreen Super VGA  USB  Ethernet  Height (H)  Width (without light barrier) (W)  Width (with light barrier)  Length (without light barrier)  Length (without light barrier)  Table height	mm mm mm mm mm mm mm	15" 2 10/100  2310 4200 6200 5600 6600 940	15" 2 10/100  2310 5360 7360 5750 6800 940	15" 2 10/100  2310 5360 7360 5750 6800 940	15" 2 10/100  2310 6300 8300 6650 7650 940	15" 2 10/100  2135 5260 6260 5260 6260 940	15" 2 10/100  2310 6160 6260 6210 7210 940
LCD colorscreen Super VGA  USB  Ethernet  Height (H)  Width (without light barrier) (W)  Width (with light barrier)  Length (without light barrier)  Length (with light barrier)  Table height  Weight approx.	mm mm mm mm mm mm kg	15" 2 10/100  2310 4200 6200 5600 6600 940 11000	15" 2 10/100  2310 5360 7360 5750 6800 940 12960	15" 2 10/100  2310 5360 7360 5750 6800 940 12960	15" 2 10/100  2310 6300 8300 6650 7650 940 18250	15" 2 10/100  2135 5260 6260 5260 6260 940 14000	15" 2 10/100  2310 6160 6260 6210 7210 940 21500
LCD colorscreen Super VGA  USB  Ethernet  Height (H)  Width (without light barrier) (W)  Width (with light barrier)  Length (without light barrier)  Length (without light barrier)  Table height  Weight approx.  Hydraulic System Motor	mm mm mm mm mm kg kw	15" 2 10/100  2310 4200 6200 5600 6600 940 11000 7.5	15" 2 10/100  2310 5360 7360 5750 6800 940 12960 7.5	15" 2 10/100  2310 5360 7360 5750 6800 940 12960 15	15" 2 10/100  2310 6300 8300 6650 7650 940 18250 15	15" 2 10/100  2135 5260 6260 5260 6260 940 14000	15" 2 10/100  2310 6160 6260 6210 7210 940 21500
LCD colorscreen Super VGA  USB  Ethernet  Height (H)  Width (without light barrier) (W)  Width (with light barrier)  Length (without light barrier)  Length (with light barrier)  Table height  Weight approx.  Hydraulic System Motor  Oil tank	mm mm mm mm mm kg kw lt	15" 2 10/100  2310 4200 6200 5600 6600 940 11000 7.5	15" 2 10/100  2310 5360 7360 5750 6800 940 12960 7.5	15" 2 10/100  2310 5360 7360 5750 6800 940 12960 15 240	15" 2 10/100  2310 6300 8300 6650 7650 940 18250 15 180	15" 2 10/100  2135 5260 6260 5260 6260 940 14000 -	15" 2 10/100  2310 6160 6260 6210 7210 940 21500
LCD colorscreen Super VGA  USB  Ethernet  Height (H)  Width (without light barrier) (W)  Width (with light barrier)  Length (without light barrier)  Length (without light barrier)  Table height  Weight approx.  Hydraulic System Motor  Oil tank  Air pressure	mm mm mm mm mm kg kw It bar	15" 2 10/100  2310 4200 6200 5600 6600 940 11000 7.5 180 6	15" 2 10/100  2310 5360 7360 5750 6800 940 12960 7.5 180 6	15" 2 10/100  2310 5360 7360 5750 6800 940 12960 15 240 6	15" 2 10/100  2310 6300 8300 6650 7650 940 18250 15 180 6	15" 2 10/100  2135 5260 6260 5260 6260 940 14000 - 6	15" 2 10/100  2310 6160 6260 6210 7210 940 21500 - 6
LCD colorscreen Super VGA  USB  Ethernet  Height (H)  Width (without light barrier) (W)  Width (with light barrier)  Length (without light barrier)  Length (with light barrier)  Table height  Weight approx.  Hydraulic System Motor  Oil tank  Air pressure  Number of Clamps	mm mm mm mm mm kg kw It bar pcs.	15" 2 10/100  2310 4200 6200 5600 6600 940 11000 7.5 180 6	15" 2 10/100  2310 5360 7360 5750 6800 940 12960 7.5 180 6	15" 2 10/100  2310 5360 7360 5750 6800 940 12960 15 240 6 3	15" 2 10/100  2310 6300 8300 6650 7650 940 18250 15 180 6	15" 2 10/100  2135 5260 6260 5260 6260 940 14000 6 3	15" 2 10/100  2310 6160 6260 6210 7210 940 21500 6 4
LCD colorscreen Super VGA  USB  Ethernet  Height (H)  Width (without light barrier) (W)  Width (with light barrier)  Length (without light barrier)  Length (with light barrier)  Table height  Weight approx.  Hydraulic System Motor  Oil tank  Air pressure  Number of Clamps  Holding force of clamps	mm mm mm mm mm kg kw It bar pcs.	15" 2 10/100  2310 4200 6200 5600 6600 940 11000 7.5 180 6 2	15" 2 10/100  2310 5360 7360 5750 6800 940 12960 7.5 180 6 3 1000	15" 2 10/100  2310 5360 7360 5750 6800 940 12960 15 240 6 3 1000	15" 2 10/100  2310 6300 8300 6650 7650 940 18250 15 180 6 4	15" 2 10/100  2135 5260 6260 5260 6260 940 14000 6 3 1000	15" 2 10/100  2310 6160 6260 6210 7210 940 21500 6 4 1000
LCD colorscreen Super VGA  USB  Ethernet  Height (H)  Width (without light barrier) (W)  Width (with light barrier)  Length (without light barrier)  Length (without light barrier)  Table height  Weight approx.  Hydraulic System Motor  Oil tank  Air pressure  Number of Clamps  Holding force of clamps  Table type	mm mm mm mm kg kw lt bar pcs.	15" 2 10/100  2310 4200 6200 5600 6600 940 11000 7.5 180 6 2 1000 Brush	15" 2 10/100  2310 5360 7360 5750 6800 940 12960 7.5 180 6 3 1000 Brush	15" 2 10/100  2310 5360 7360 5750 6800 940 12960 15 240 6 3 1000 Brush	15" 2 10/100  2310 6300 8300 6650 7650 940 18250 15 180 6 4 1000 Brush	15" 2 10/100  2135 5260 6260 5260 6260 940 14000 6 3 1000 Brush	15" 2 10/100  2310 6160 6260 6210 7210 940 21500 6 4 1000 Brush
LCD colorscreen Super VGA  USB  Ethernet  Height (H)  Width (without light barrier) (W)  Width (with light barrier)  Length (without light barrier)  Length (without light barrier)  Table height  Weight approx.  Hydraulic System Motor  Oil tank  Air pressure  Number of Clamps  Holding force of clamps  Table type  Energy Consunption	mm mm mm mm kg kw It bar pcs.	15" 2 10/100  2310 4200 6200 5600 6600 940 11000 7.5 180 6 2 1000 Brush	15" 2 10/100  2310 5360 7360 5750 6800 940 12960 7.5 180 6 3 1000 Brush 7,5	15" 2 10/100  2310 5360 7360 5750 6800 940 12960 15 240 6 3 1000 Brush	15" 2 10/100  2310 6300 8300 6650 7650 940 18250 15 180 6 4 1000 Brush	15" 2 10/100  2135 5260 6260 5260 6260 940 14000 6 3 1000 Brush 6,21	15" 2 10/100  2310 6160 6260 6210 7210 940 21500 6 4 1000 Brush 6,21
LCD colorscreen Super VGA  USB  Ethernet  Height (H)  Width (without light barrier) (W)  Width (with light barrier)  Length (without light barrier)  Length (without light barrier)  Table height  Weight approx.  Hydraulic System Motor  Oil tank  Air pressure  Number of Clamps  Holding force of clamps  Table type  Energy Consunption	mm mm mm mm mm kg kw It bar pcs.	15" 2 10/100  2310 4200 6200 5600 6600 940 11000 7.5 180 6 2 1000 Brush 7,5	15" 2 10/100  2310 5360 7360 5750 6800 940 12960 7.5 180 6 3 1000 Brush 7,5	15" 2 10/100  2310 5360 7360 5750 6800 940 12960 15 240 6 3 1000 Brush 15	15" 2 10/100  2310 6300 8300 6650 7650 940 18250 15 180 6 4 1000 Brush 15	15" 2 10/100  2135 5260 6260 5260 6260 940 14000 6 3 1000 Brush 6,21	15" 2 10/100  2310 6160 6260 6210 7210 940 21500 6 4 1000 Brush 6,21
LCD colorscreen Super VGA  USB  Ethernet  Height (H)  Width (without light barrier) (W)  Width (with light barrier)  Length (without light barrier)  Length (without light barrier)  Table height  Weight approx.  Hydraulic System Motor  Oil tank  Air pressure  Number of Clamps  Holding force of clamps  Table type  Energy Consunption  A - fix 0.8-12.7 mm  B - fix 12.8-31.7 mm	mm mm mm mm mm kg kw It bar pcs.	15" 2 10/100  2310 4200 6200 5600 6600 940 11000 7.5 180 6 2 1000 Brush 7,5	15" 2 10/100  2310 5360 7360 5750 6800 940 12960 7.5 180 6 3 1000 Brush 7,5	15" 2 10/100  2310 5360 7360 5750 6800 940 12960 15 240 6 3 1000 Brush 15	15" 2 10/100  2310 6300 8300 6650 7650 940 18250 15 180 6 4 1000 Brush 15	15" 2 10/100  2135 5260 6260 5260 6260 940 14000 6 3 1000 Brush 6,21	15" 2 10/100  2310 6160 6260 6210 7210 940 21500 6 4 1000 Brush 6,21
LCD colorscreen Super VGA  USB  Ethernet  Height (H)  Width (without light barrier) (W)  Width (with light barrier)  Length (without light barrier)  Length (without light barrier)  Table height  Weight approx.  Hydraulic System Motor  Oil tank  Air pressure  Number of Clamps  Holding force of clamps  Table type  Energy Consunption  A - fix 0.8-12.7 mm  B - fix 12.8-31.7 mm  C - fix 31.8-50.8 mm	mm mm mm mm mm kg kw It bar pcs.	15" 2 10/100  2310 4200 6200 5600 6600 940 11000 7.5 180 6 2 1000 Brush 7,5	15" 2 10/100  2310 5360 7360 5750 6800 940 12960 7.5 180 6 3 1000 Brush 7,5	15" 2 10/100  2310 5360 7360 5750 6800 940 12960 15 240 6 3 1000 Brush 15	15" 2 10/100  2310 6300 8300 6650 7650 940 18250 15 180 6 4 1000 Brush 15	15" 2 10/100  2135 5260 6260 5260 6260 940 14000 6 3 1000 Brush 6,21	15" 2 10/100  2310 6160 6260 6210 7210 940 21500 6 4 1000 Brush 6,21
LCD colorscreen Super VGA  USB  Ethernet  Height (H)  Width (without light barrier) (W)  Width (with light barrier)  Length (without light barrier)  Length (without light barrier)  Table height  Weight approx.  Hydraulic System Motor  Oil tank  Air pressure  Number of Clamps  Holding force of clamps  Table type  Energy Consunption  A - fix 0.8-12.7 mm  B - fix 12.8-31.7 mm  C - fix 31.8-50.8 mm  D - fix 50.9-88.9 mm	mm mm mm mm mm kg kw It bar pcs Kw/h	15" 2 10/100  2310 4200 6200 5600 6600 940 11000 7.5 180 6 2 1000 Brush 7,5	15" 2 10/100  2310 5360 7360 5750 6800 940 12960 7.5 180 6 3 1000 Brush 7,5	15" 2 10/100  2310 5360 7360 5750 6800 940 12960 15 240 6 3 1000 Brush 15 11 11 2	15" 2 10/100  2310 6300 8300 6650 7650 940 18250 15 180 6 4 1000 Brush 15  11 11 2 1	15" 2 10/100  2135 5260 6260 5260 6260 940 14000 6 3 1000 Brush 6,21	15" 2 10/100  2310 6160 6260 6210 7210 940 21500 6 4 1000 Brush 6,21
LCD colorscreen Super VGA  USB  Ethernet  Height (H)  Width (without light barrier) (W)  Width (with light barrier)  Length (without light barrier)  Length (without light barrier)  Table height  Weight approx.  Hydraulic System Motor  Oil tank  Air pressure  Number of Clamps  Holding force of clamps  Table type  Energy Consunption  A - fix 0.8-12.7 mm  B - fix 12.8-31.7 mm  C - fix 31.8-50.8 mm  D - fix 50.9-88.9 mm  B - indeks 12.8-31.7 mm	mm mm mm mm mm mm kg kw It bar pcs Kw/h	15" 2 10/100  2310 4200 6200 5600 6600 940 11000 7.5 180 6 2 1000 Brush 7,5	15" 2 10/100  2310 5360 7360 5750 6800 940 12960 7.5 180 6 3 1000 Brush 7,5	15" 2 10/100  2310 5360 7360 5750 6800 940 12960 15 240 6 3 1000 Brush 15  11 11 2 1	15" 2 10/100  2310 6300 8300 6650 7650 940 18250 15 180 6 4 1000 Brush 15  11 11 2 1	15" 2 10/100  2135 5260 6260 5260 6260 940 14000 6 3 1000 Brush 6,21	15" 2 10/100  2310 6160 6260 6210 7210 940 21500 6 4 1000 Brush 6,21  11 11 2 1
LCD colorscreen Super VGA  USB  Ethernet  Height (H)  Width (without light barrier) (W)  Width (with light barrier)  Length (without light barrier)  Length (without light barrier)  Table height  Weight approx.  Hydraulic System Motor  Oil tank  Air pressure  Number of Clamps  Holding force of clamps  Table type  Energy Consunption  A - fix 0.8-12.7 mm  B - fix 12.8-31.7 mm  C - fix 31.8-50.8 mm  D - fix 50.9-88.9 mm	mm mm mm mm mm kg kw It bar pcs Kw/h	15" 2 10/100  2310 4200 6200 5600 6600 940 11000 7.5 180 6 2 1000 Brush 7,5	15" 2 10/100  2310 5360 7360 5750 6800 940 12960 7.5 180 6 3 1000 Brush 7,5	15" 2 10/100  2310 5360 7360 5750 6800 940 12960 15 240 6 3 1000 Brush 15 11 11 2	15" 2 10/100  2310 6300 8300 6650 7650 940 18250 15 180 6 4 1000 Brush 15  11 11 2 1	15" 2 10/100  2135 5260 6260 5260 6260 940 14000 6 3 1000 Brush 6,21	15" 2 10/100  2310 6160 6260 6210 7210 940 21500 6 4 1000 Brush 6,21

<sup>\*:</sup> Special table must be added to the machine and the light barriers must be located the correct position. Max.weight 100 kg.

# Loading & Unloading System

TP CELL automates efficiently raw material loading and unloading of ready components along with skeleton. TP CELL allows mixing of automatic and manual operations as needed from production point of view.



Sheet Thickneess Measurement System

To avoid multiple sheet metal processing, precision sheet thickness measurement system.



**Sheet Seperation System** 

Effective sheet separating system for separating sheets from one another

Unit TP Cell Technical Specification mm ± 0,1 Positioning accuracy Repeatable accuracy mm  $\pm 0,1$ Max. weight of sheet kg 200 Air pressure sec. Cycle time for loading and unloading 32 Max. size of sheet 1500x6x3000

- Compact layout
- Process efficiency
- Unmanned production
- Automatic material loading and unloading of part along with skeleton
- Allows full manual process with machine as with stand-alone solutions.



# RP SERIES

# **Durma Punch Presses**

Rotational - Head Punch Durable punching operation for cost effective processes

- Single rotational head machines with versatile C frame construction.
- Stress relieved steel construction.
- Powerful Siemens controller with user friendly CAD-CAM Software.
- Fast and simple operation.
- High quality and well known hydraulic and electronic components.



### Features

### **Control System**

Siemens Sinumerik 840 DSL control system is applied for punching with strategic alliance with Siemens. Controls and screen are mounted on a mobile control panel. The control system and other hardware are mounted in a separate cabinet. Machining can be started with just a few steps. Network (ethernet) connection is available as well as programming on the control panel. UPS system prevents the control unit from the voltage fluctuations and cuts. Integrated online help messages answer all questions at the location they arise. The diagnostic concept provides visual depictions of any function faults. Remote diagnostics is a matter of course over Internet for diagnostics for machine controller. The control ensures that optimal acceleration values can be attained at every stage of machining, depending on the actual masses that need to be moved.




### **Auto Clamps**

Automatic clamps (standard with RP6 - RP9) position according to the CAM program, sheet remove sensors at clamps detects the sheet hold, in case any possible release machine stops to protect working environment.



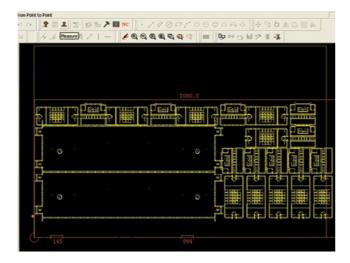
### Workchute

Discharges processed small workpieces without interruption or small manual manipulation. (Optional with RP9)



### **Cadcam Software**

Programming time minimized by using fast and easy CAD-CAM software (cncKAD) metalix. By choosing the effective position of the tool automatically to use maximum area of the sheet, additional reposition and work strips is eliminated.



### **Light Barrier System**

DURMA Punch Press is equipped with infra-red barrier system according to CE conformity.



### Multi Tooling

Durma rotation punch press machine top and bottom tools work synchronize to obtain all required angular pitch can be  $\pm$  0,02°. Upper and lower index groups have no mechanical connections which means they can be perfectly aligned, even defect into the tools can be adjusted. It has a wide tooling usage capacity with 3, 6, 8, 10 tools multi tool selection.



### **Rotational Head**

High rotational speed 40 rpm makes the machine fast. By using zero backlash gearbox system for index position punching. Automatic reposition in the X axis enables to punch longer than 2 meters and eliminate the death area on the sheet.



## **Technical Details**

RP Series	Unit	RP9
Maximum tonnage	ton	20
X axis movement	mm	2000 + R
Y axis movement with multiple tool	mm	1250
Y axis movement with single tool	mm	1285
Max. Cutting thickness	mm	6
Automatic positioning range *	mm	10000*
Speed of Y axis	m/min	75
Speed of X axis	m/min	96
Speed of C axis index	rpm	40
Lateral speed Y + X	m/min	120
Max. Hit rate (1 mm pitch, 1mm thickness)	1/min	1100
Max. Hit rate (25 mm pitch, 1mm thickness)	1/min	370
Max. Hit rate : Marking	Stroke/min	2800
Accuracy for positioning	mm	± 0.1
Max. weight of sheet	kg	120
Hard disk	Gbyte	80
RAM	Gb SDRAM	4
Network system	-	Windows 7
LCD colorscreen Super VGA	-	15"
Working height	mm	980
Table width	mm	2400 x 3900
Machine sizes	mm	3900x4260x2420
Hydraulic system motor	kw	7.5
Oil tank	lt	200
Weight approx.	kg	12000
Main cylinder stroke	mm	40
Maximum punching diameter ( for Multitool )	mm	24
Number of Clamps	pcs.	2
Holding force of clamps	kg	1000
Automatic Clamp Positioning	-	Standard
Table type	-	Brush
Energy consumption	Kw/h	8

<sup>\*:</sup> Special table must be added to the machine and light barriers must be located the correct position. Max weight 100kg

## Standard & Optional Equipment

### Standard Equipments

Command pedal CAD-CAM software & Activator(Dongle) Control unit, Siemens Sinumerik 840 D SL Windows 7 operating system Remote diagnostic function Programming on the control panel Automatic clamp positioning (RP6 - RP9) Sheet set switches on clamps (RP6 - RP9) Network, Ethernet communication. Standart 6multi tool with punch and dies 6 pieces Durma tool and guide(gap 0.3 mm) round Ø8 round Ø10 round Ø20 rectangle 4 x 20 square 7 square 17 Automatic tool lubrication Alignment Tools for Index Stations (D Station) Movable scrap box UPS for control panel USB driver Brush table Control panel

### Optional Equipments

Reposition on X axis Manuel nesting

Warning Lamp Light barriers for CE

Oil Cooler

Additional clamps Special table Tools, Tool holders, reducers CAD-CAM SW Second activator (dongle) SW for Autonesting & Wheel tools Additional table Air condition for electrical box Sheet deformation alert switch Workchute for RP6 - RP9 Automatic lubrication for the machine UPS for machine (30KvA - 10 min) Transformator Auto Nesting and wheel soft

## Fast on Service and Spare Parts

DURMA provides the best level of service and spare parts with qualified personnel and spare parts in stock. Our experienced and professional service personnel are always ready at your service. Our professional training and application enriched courses will give you an advantage to use our machinery.



Spare Parts



R&D Center

Consultancy



After Sales Service



Software




Service Agreements






Training







# **DURMA**



PANEL BENDER



**PUNCH** 



PRESS BRAKE



VARIABLE RAKE SHEAR



PLASMA



L ANGLE PROCESSING CENTER



LASER CUTTING



FIBER LASER



IRON WORKER



POWER OPERATED SHEAR



**ROLL BENDING** 



PROFILE BENDING CORNER NOTCHER



Kazandıran	Güç



# **DURMA**

Today. Tomorrow and Forever with You...

**TP** SERIES
Turret Punch

RP SERIES
Punch Press

Durmazlar Makina San. ve Tic. A.Ş. OSB 75. Yıl Bulvarı Nilüfer-Bursa / Türkiye

P: +90 224 219 18 00 F: +90 224 242 75 80 info@durmazlar.com.tr

www.durmazlar.com.tr



