The Winning Force



MS SERIES Mechanical Shear



- Hi-Speed
- Accurate
- Efficient
- Performance





DURMA The Winning Force



As a total supplier for sheet metal manufacturing with almost 60 years of experience, Durma understands and recognizes the challenges, requirements and expectations of the industry. We strive to satisfy the ever higher demands of our customers by continuously improving our products and processes while researching and implementing the latest technologies.

In our three production plants with a total of 150.000 m², we dedicate 1,000 employees to delivering high quality manufacturing solutions at the best performance-to-price ratio in the market.


From the innovations developed at our Research & Development Center to the technical support given by our worldwide distributors, we all have one common mission: to be your preferred partner.





Present Durmazlar machines with **DURMA** name to the world.







High quality machines designed in R&D Centre

The Winning Force

Fast, Productive and Great Cuttings

High-tech MS Series provide excellent results in various types of works. MS Series enables you to achieve precision and perfect cuttings by entering all cutting values.

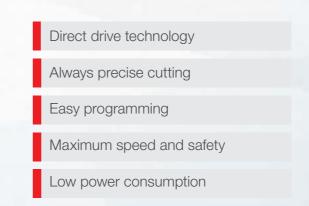
Efficiency, maximum safety and cutting precision are the features that differentiate MS Series



Advance Your Standards

Precision and high quality cuttings

World standards equipped MS Series shears high-tech products offer you exact solutions.





DURMA



Gain More Power

High performance and innovative solutions

DURMA MS Series products provide a reliable, effective and economical solution. Knowledge, ability and experience has been the basis for the development of our mechanical and electronic drive components. Product performance and quality is never compromised while manufacturing MS Series.

- Fast and high accuracy
- Secure movement
- Adjustable
- Crash proof
- Maintenance free



DURMA magnet brakes and clutch system is for your starting, stopping, positioning, controlling and regulating requirements.

Compact, high performance integral gear motors. Permanent magnet brakes and clutches for dry operation.

Backlash-free operation high torques at operating cycles Maintanence free



Adjustable Angle Stop 0-180° Finger Guard Ball Transfer Table Hold Downs with Rubber



Curtain Light Guards

MS Series Technical Details

MS Series	Cutting Capacity	Cutting Length	Cutting Angle	Stroke / min.	dy Motor Power	ui Back Gauge Distance (Std.)	Table Width	Table Height	Height	Width	Length	-Tps
1303	0,12	53,15	2° 30'	35	4	21,7	15,7	33,5	49,6	53,2	74,8	2337
2003	0,12	80,7	2º 12'	35	4	21,7	15,7	33,5	49,6	53,2	12,4	2822
2525	0,1	100,4	1º 40'	35	4	21,7	15,7	33,5	49,6	53,2	122	3395
2004	0,16	80,7	1° 30'	42	10	29,5	17,7	31,5	53,2	90,6	106,3	6173
2504	0,16	100,4	1° 30'	42	10	29,5	17,7	31,5	53,2	90,6	126	7121
3004	0,16	122	1° 30'	42	10	29,5	17,7	31,5	53,2	90,6	145,7	8223

*Capacity tested with St 37

Standard & Optional Equipment

Standard Equipments

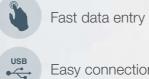
Heavy duty St44 AI steel construction & Stress reliever frame Easy blade gap adjustment (MS 2004, MS 2504, MS 3004) Finger protect Hold down with rubbers (MS 1303, MS 2003, MS 2525) Manual back gauge Motorized back gauge with ballscrew (MS 2004, MS 2504, MS 3004) Ball integrated front tables (MS 2004, MS 2504, MS 3004) Top blades with 2 sides, Bottom blades with 2 sides (MS 1303, MS 2003, MS 2525) Top blades with 2 sides, Bottom blades with 4 sides (MS 2004, MS 2504, MS 3004)

Optional Equipments

CE-Norm for EU NC Touchscreen control unit (D-Touch 7) Cutting line with shade wire (MS 2004, MS 2504, MS 3004) Curtain light guards Special back gauge: Motorized back gauge with ballscrew (750 mm or 1000 mm) Pneumatic thin sheet support system (Suitable for machines with 750mm back gauge) Adjustable angle stop 0-180° Add. Support extra arms Special blades Overseas special packing

D-Touch 7 Control Unit





- Easy connection USB port
- 뮴 Ethernet Rj-45 10/100M
 - Easy programming

Cuttings are easier with D-Touch 7

Fast on Service and Spare Parts

DURMA provides the best level of service and spare parts with qualified personnel and spare parts in stock. Our experienced and professional service personnel are always ready at your service. Our professional training and application enriched courses will give you an advantage to use our machinery.





Consultancy







After Sales

Service



Training

- Wide, colored, touch-screen (LCD 7" 800x480)
- Quick data entry
- Easy connection
- USB input
- Ethernet: RJ-45 10/100M
- Windows CE Unlimited program and steps
- Unlimited material type



DURMA



PANEL BENDER







PRESS BRAKE



PLASMA



L ANGLE PROCESSING CENTER



TUBE LASER CUTTING



IRON WORKER



POWER OPERATED SHEAR





ROLL BENDING





VARIABLE RAKE SHEAR



FIBER LASER





PROFILE BENDING

CORNER NOTCHER



Today, Tomorrow and Forever with You...

MS SERIES Mechanical Shear

Durmazlar Makina San. ve Tic. A.Ş.

OSB 75. Yıl Bulvarı Nilüfer-Bursa / Türkiye P: +90 224 219 18 00 F: +90 224 242 75 80 info@durmazlar.com.tr

www.durmazlar.com.tr





EN_2018/04/V05